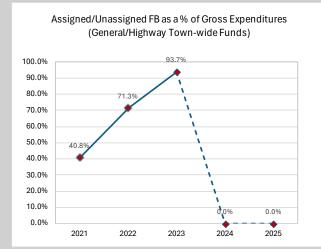
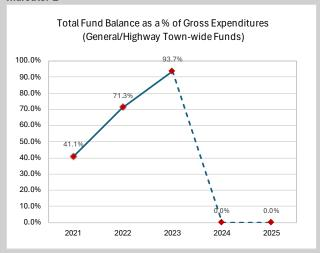
# Town of Putnam: Projected data for 2024 and 2025 are based on Projection Worksheet

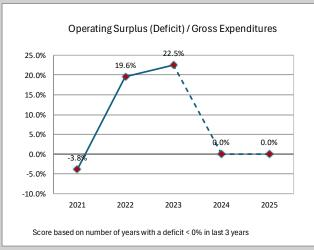
# **Indicator 1**



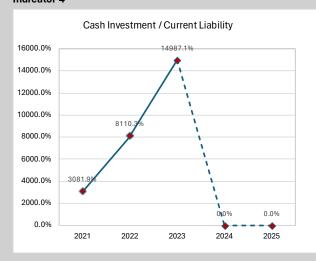
# Indicator 2



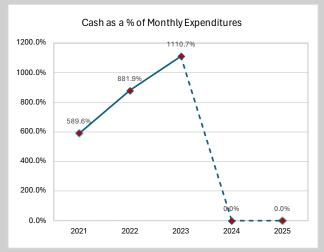
#### **Indicator 3**



# Indicator 4



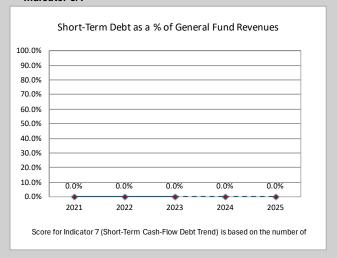
#### Indicator 5



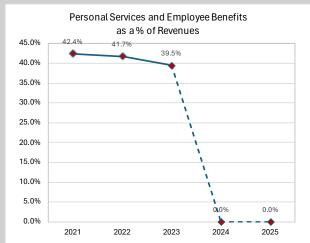
Financial Graphs 1 of 4

# Town of Putnam: Projected data for 2024 and 2025 are based on Projection Worksheet

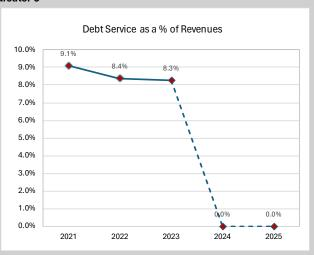
# Indicator 6/7



# **Indicator 8**



# Indicator 9



These graphs are provided for informational purposes. Calculations are based on the financial information provided by the municipality. The last two data points of each graph are based on pronumbers entered by the user. OSC takes no responsibility for the accuracy of the projection or the submitted financial information.

Data as of 8/30/2024

Copyright © 2013 The New York State Office of the State Comptroller

Financial Graphs 2 of 4